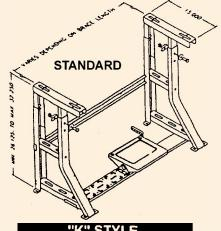
SEWING MACHINE LEG DIAGRAMS



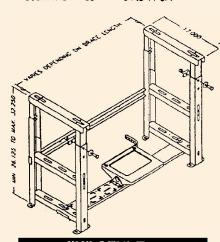
Stands are available: Knocked Down (KD) - assembly required, Fully Assembled or Fully Assembled with sewn-off head.

(See page 133 for the new line of Premier stands.)

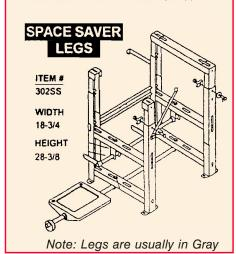


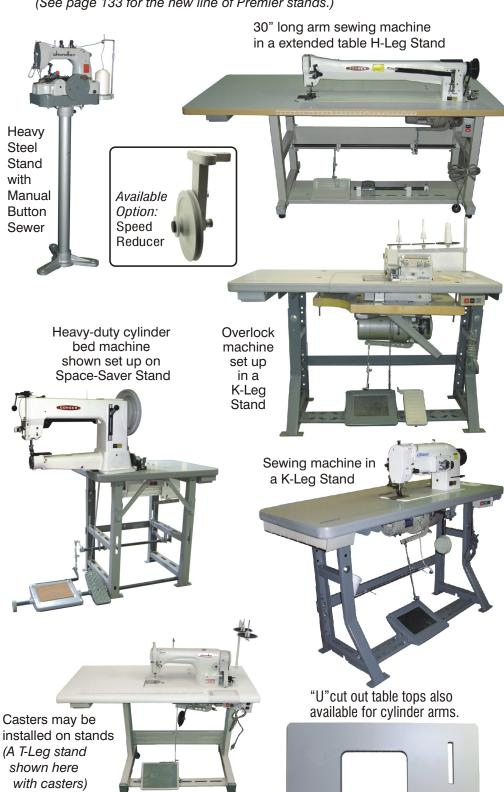
STANDARL	MIDIH	HEIGHT AUJ.
302	15	26-1/8 to 32-1/4
302HB	17	35-3/4 to 42

X-WIDE	JWIDTH	HEIGHT ADJ.
302XW	23	26-1/8 to 32-1/4
302XWHB	23	34 to 41-3/4



H-LEG	WIDTH	HEIGHT ADJ.
301H	17	26-1/8 to 32-1/4
301HB	17	35-3/4 to 42
301HXW	24	26-1/8 to 32-1/4
301HXXW	26	26-1/8 to 32-1/4





These are just some examples of popular stands. Call for your specific stand needs. Also available: Legs, Tables, Motors, Switches, Belts, Lights, Thread Stands, etc.

LONSEW

PREMIER® STANDS



- Table Top with ruler imprint and machine cutout
- Legs with braces
- (Locking Wheels Optional)
- Foot Treadle
- Adjustable Treadle Rod
- Motor (1/2HP. 110VAC Clutch Motor)
- Switch & Power Cable
- Accessory Drawer

When ordering, you must specify for which machine the stand will be used. Long-Arm or Submerged machines require

different stands and there are many options.

Stands may be ordered:

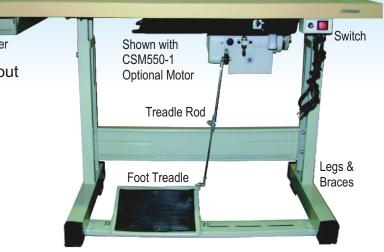
- Unassembled (Knocked-Down)
- Assembled
- Assembled and Sewn-off (drop-in machine-ready)

OPTIONS:

CSM550-1 Servo Motor CSM1000/ CSM2000(220v) Servo Motor CSM1001/CSM2001(220v) Servo Motor (All Servo Motors are listed on pages 128-129)

Heavy Duty "K" Stand Table Top with T-Molding

FDG-22 Light **DSB60C Light** LED Lighting options, pgs 126-127







Submerged Stands

OPTIONS:

PREMIER CSM550-1

ELECTRONIC SERVO MOTOR 550 Watts, 3/4 HP, 110 V, 60 Hz, 1-Phase, 0-3600 RPM (220 V available)



CSM 1000 / CSM 1001 Series... 3/4 HP (550 Watt) Brushless Servo Motors Speed: 0 - 4200 RPM 110v and 220v

Energy Efficient – Saves up to 70% Electricity (Also available in 1 HP (750Watt), Speed: 0-3600 RPM)







DSB60C

